

The results of stoichiometric model reactions and NMR monitoring experiments support the essential features of the proposed mechanism in Scheme I. Key observations are as follows. (1) Complex 4 is stable in the presence of excess picoline (i.e., no 6-Me,  $2^{-1}$ Pr-pyridine is evolved), and H<sub>2</sub> is required for catalysis. These results imply that Zr-C bond cleavage in 4 occurs by hydrogenolysis and not by a C-H abstraction reaction of a ring-opened Cp<sub>2</sub>Zr{CH<sub>2</sub>CH(Me)(6-Me-pyrid-2-yl)}(picoline)+ species. (2) Reaction of 4 with  $H_2$  in  $CH_2Cl_2$  (<30 min, 20 °C, 1 atm) produces 6-Me,2-iPr-pyridine and Cp<sub>2</sub>ZrCl<sub>2</sub>. Hydrogenolysis of 4 in the presence of ethylene results in rapid formation of polyethylene. These results are consistent with the formation of 5 which contains a highly labile disubstituted pyridine ligand and which thus undergoes rapid reaction with solvent or ethylene.<sup>14</sup> (3) Reaction of 4 with  $H_2$  in the presence of 3 equiv of picoline yields 6-Me,2-<sup>i</sup>Pr-pyridine and 7 (two isomers, 3/1, 80% NMR). No intermediates are observed when this reaction is monitored by <sup>1</sup>H NMR. This is consistent with generation of 5 followed by rapid ligand substitution and H<sub>2</sub> elimination/C-H abstraction. The analogous reaction with D<sub>2</sub> produces 6-Me,2-<sup>i</sup>Pr-pyridine labeled in the isopropyl methyl position. Catalytic H/D exchange of the ortho and methyl hydrogens of the excess picoline (ca. 5 and 1 t.o./h, respectively at 23 °C) is also observed, indicating that the conversion of 6 to 7 is reversible and that activation of methyl C-H bonds also occurs. (4) Complex 7, like 2, inserts propene to yield 4 (100% NMR, <10 min, 23 °C, 1 atm) and 1 equiv of  $\alpha$ -picoline. By analogy to eq 2, picoline dissociation to yield 8 likely precedes insertion.<sup>15</sup> (5) Both 4 and 7 are effective catalysts. (6) Minor amounts of propane (ca. 10 mol % vs 6-Me,2-iPr-pyridine) are formed in the catalytic reactions, consistent with the intermediacy of Zr-H species. (7) <sup>1</sup>H NMR monitoring of catalytic reactions reveals that the only significant Zr species present are 4 and/or  $7.1^{15}$  This is consistent with the relative rates of the hydrogenolysis (4 to 5) and propene insertion (7 to 4) reactions (slow) and ligand exchange (5 to 6) and H<sub>2</sub> elimination (6 to 7) reactions (fast) established above.

Further mechanistic studies of the current system and extensions to other substrates are in progress.<sup>16</sup>

Acknowledgment. This work was supported by the National Science Foundation (Grant CHE-8706294) and the donors of the Petroleum Research Fund, administered by the American Chemical Society (Grant 19467-AC3). We thank Professor Rob Ronald for valuable discussions and suggestions and Sam Borkowsky and Don Appel for timely assistance with several experiments.

Supplementary Material Available: A listing of characterization data for 2, 4, 7, and 6-Me,2-iPr-pyridine (4 pages). Ordering information is given on any current masthead page.

(16) Ethylene and 1-butene also are catalytically coupled with picoline. Pyridine is not a suitable substrate due to the formation of an unreactive nonlabile Cp<sub>2</sub>Zr(pyridyl)(pyridine)<sup>+</sup> species analogous to 7.

## Ramberg-Bäcklund Syntheses and Chemodirected Annulations of Exocyclic Allylsilanes<sup>1</sup>

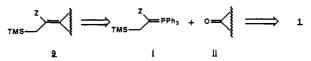
M. G. Ranasinghe and P. L. Fuchs\*

Department of Chemistry, Purdue University West Lafayette, Indiana 47907

Received June 13, 1988 Revised Manuscript Received November 7, 1988

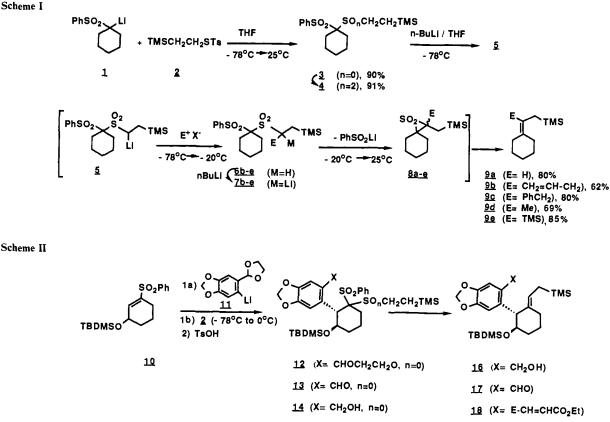
In connection with our synthetic program we required a means to convert an  $\alpha$ -sulfonyl anion 1 to a series of vinyl-functionalized allylsilanes 9a-e.<sup>2</sup> Guided by the observations of Henderickson<sup>3a,b</sup>

 <sup>(1)</sup> Syntheses via Vinyl Sulfones. 36. For a review of this area, see: Fuchs,
 P. L.; Braish, T. F. Chem. Rev. 1986, 86, 903.
 (2) Although oxidation of α-sulfonyl anion 1 (see: Baudin, J.-B.; Julia,
 M.; Rolando, C. Tetrahedron Lett. 1985, 26, 2333) to ketone i followed by Wittig reaction with substituted trimethylsilylethyl phosphorane reagents ii (the parent reagent Z=H is used in this manner, see: Fleming, I.; Marchi, D., Jr. Synthesis 1981, 560) represented a formal solution for synthesis of 9, we desired a more general method.



<sup>(14) (</sup>a) In CH<sub>2</sub>Cl<sub>2</sub> solution Cp<sub>2</sub>Zr(R)(THF)<sup>+</sup> complexes and "naked" Cp<sub>2</sub>Zr(R)<sup>+</sup> complexes decompose to yield Cp<sub>2</sub>Zr(R)Cl as initial products and are efficient ethylene polymerization catalysts.<sup>8b</sup> (b) Cp<sub>2</sub>Zr(H)Cl undergoes Cl/H exchange with CH<sub>2</sub>Cl<sub>2</sub> to yield Cp<sub>2</sub>ZrCl<sub>2</sub>. Buchwald, S. L.; LaMaire, S. J.; Nielson, R. B.; Watson, B. T.; King, S. M. *Tetrahedron Lett.* **1987**, 3895.

<sup>(15)</sup> Reaction of 2 with picoline also yields 7. In this case significant amounts of two additional isomers or oligomers of 7 are also formed. These species are the sole products when 2 is reacted with neat picoline, are minor products in the reaction of 4 with  $H_2$  in the presence of a large excess of picoline, and are observed as minor species in catalytic runs containing high concentrations of  $\alpha$ -picoline. These additional isomers/oligomers do not react rapidly with propene.



15 (X= CH<sub>2</sub>OH, n≈2)

Scheme II

and Matsuyama<sup>3c</sup> that  $\alpha$ -sulfonyl sulfones undergo the Ramberg-Bäcklund<sup>3d,e</sup> olefination reaction, we speculated that  $\beta$ -silylethyl bis-sulfone 4 should undergo metalation to provide  $\alpha$ sulforyl anion 5 which could be converted to allylsilanes 9a-e.

Treatment of cyclohexylphenylsulfone with *n*-butyllithium in THF at -78 °C generates 1 to which is added 1 equiv of thiosulfonate  $2^4$  and the solution is warmed to room temperature to afford a 90% yield of  $\alpha$ -sulfenylated sulfone 3. Transformation of 3 to bis-sulfone 4 is accomplished via MCPBA oxidation (91%).5 Reaction of 4 with n-butyllithium in THF at -78 °C affords the yellow anion 5, which fades upon warming to 0 °C accompanied by the formation of allylsilane 9a (80%). Intermediate 5 can be intercepted by addition of an electrophile in the presence of 4% HMPA, followed by warming to -20 °C for 1 h. Alkylation of 5 with allyl bromide, benzyl bromide, methyl iodide, and chlorotrimethylsilane provides functionalized bis-sulfones 6b-e in 70-87% yield. These intermediates need not be isolated; standard protocol simply involves following the functionalization step with a second equivalent of *n*-butyllithium to produce a new  $\alpha$ -sulfonyl anion 7, which decomposes upon warming to allylsilanes 9b-e.6,7

Combination of the above strategy with the previously established conjugate-addition chemistry of vinyl sulfones<sup>1</sup> provides an opportune setting to expand the established annulation methodology<sup>8</sup> of the allylsilane moiety. Reaction of vinyl sulfone  $10^9$  with aryllithium reagent  $11^{10}$  at -78 °C in a 2:3 mixture of THF and ether followed by addition of thiosulfonate 2,3 warming to 0 °C, and aqueous workup provides a mixture of acetal 12 and aldehyde 13. Completion of the hydrolysis of the sensitive acetal by stirring this mixture in acetone with p-toluenesulfonic acid for 2 h at 25 °C provides aldehyde 13 in 81% yield as a single (unassigned) diastereomer at the  $\alpha$ -sulfonyl center. Treatment of this aldehyde with sodium borohydride in 1:1 methanol/THF for 10 min at room temperature affords alcohol 14 in 93% yield. Oxidation of sulfide 14 to bis-sulfone 15 was smoothly accomplished by MCPBA in methylene chloride for 1 h at 0 °C (80%). Reaction of 15 with 2.5 equiv of n-BuLi in THF at -78 °C followed by warming to 0 °C provides a 91% yield of allylsilane 16. This material is a single stereoisomer at the exocyclic olefin and is assigned the E-configuration based upon NOE measurements.<sup>11</sup> Reaction of 16 with  $MnO_2$  (5 equiv) in hexane for 1 h at room temperature affords aldehyde 17 in 93% yield. Wittig olefination of 17 with carbethoxytriphenylphosphorane in toluene at reflux for 12 h gives trans-vinyl ester 18 (86%).

Treatment of allylsilane 17 with titanium tetrachloride in methylene chloride at -78 °C for 2 min affords a 4:1 mixture of cis fused alcohols 19ax-x and 19ax-n in 70% yield. Repetition

<sup>(3) (</sup>a) Hendrickson, J. B.; Palumbo, P. S. J. Org. Chem. 1985, 50, 2110.
(b) Hendrickson, J. B.; Boudreaux, G. J.; Palumbo, P. S. J. Am. Chem. Soc. 1986, 108, 2358. (c) Matsuyama, H.; Miyazawa, Y.; Takei, Y.; Kobayashi, M. J. Org. Chem. 1987, 52, 1703. (d) Paquette, L. A. Organic Reactions, John Wiley: New York, 1977; Vol. 25, p 1. (e) Block, E.; Aslam, M.; Eswarakrishnan, V.; Gebreyes, K.; Hutchinson, J.; Iyer, R.; Laffitte, J.-A.; Wall, J. Am. Chem. Soc. 1986, 108, 4568.
 (4) Ranasinghe, M. G.; Fuchs, P. L. Synth. Commun. 1988, 18, 227.

<sup>(5)</sup> Anderson, M. A.; Ranasinghe, M. G.; Palmer, J. T.; Fuchs, P. L. J. Org. Chem. 1988, 53, 3125.

<sup>(6)</sup> These products are usually accompanied by ca. 5-8% of 9a which arises from incomplete functionalization of [5]. It is interesting to note that use of larger excesses of n-butyllithium during reaction with 4 effects partial metalation of the arylsulfonyl moiety, although this does not adversely affect the yield of 9 providing that a sufficient excess of functionalization reagent is employed to effect alkylation of the aryl group. In those instances where small amounts of 9a are not acceptable, purification of 6 can be accomplished by silica chromatography.

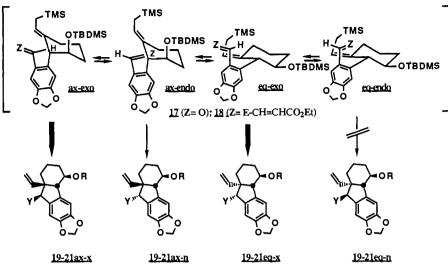
<sup>(7)</sup> For alternative approaches to bis-silyl olefins related to 9e, see: Smith, J. G.; Drozda, S. E.; Petraglia, S. P.; Quinn, N. R.; Rice, E. M.; Taylor, B. S.; Viswanathan, M. J. Org. Chem. 1984, 49, 4112.

<sup>(8) (</sup>a) Schinzer, D. Synthesis 1988, 263. (b) Sarkar, T. K.; Andersen, N. H. Tetrahedron Lett. 1978, 3513. (c) Denmark, S. E.; Weber, E. J. J. Am. Chem. Soc. 1984, 106, 7970. (d) Majetich, G.; Desmond, R. W., Jr.; Soria, J. J. J. Org. Chem. 1986, 51, 1753. (e) Majetich, G.; Casares, A.; Chapman, D.; Behnke, M. J. Org. Chem. 1986, 51, 1745. (f) Majetich, G.; Defauw, J.; Ringold, C. J. Org. Chem. 1988, 53, 50 and references contained therein.
 (9) Saddler, J. C.; Conrad, P. C.; Fuchs, P. L. Tetrahedron Lett. 1978, 5079

<sup>(10)</sup> Conrad, P. C.; Kwiatkowski, P. L.; Fuchs, P. L. J. Org. Chem. 1987, 52, 586.

<sup>(11)</sup> The assignment of stereochemistry of 16 and 19-21 is based upon extensive spectral and chemical correlation experiments, these are described in detail in the Supplementary Material.

## Scheme III



19 (R= TBDMS, Y= OH); 20 (R= H, Y= OH); 21 (R= H, Y= CH<sub>2</sub>CO<sub>2</sub>Et)

Substrate	e Reagent	cis-Fused	trans-Fused	C/T
17	TiCi₄	<u>19ax-x</u> (56%) + <u>19ax-n</u> (14%)		70/0
17	BF3-Et2O	<u>19ax-x</u> (41%) + <u>19ax-n</u> (4.5%)		45/0
17	n-Bu₄NF 25°C,18h	<u>19ax-x</u> ( 4%) + <u>20ax-x</u> ( 7%) +	<u>20eq-x</u> (79%)	11/79
17	n-Bu₄NF 0°C,1h	<u>19ax-x</u> (13%) +	<u>19eq-x</u> (51%) + <u>20eq-x</u> (15%)	13/65
<u>18</u>	n-Bu <sub>4</sub> NF		<u>21eq-x</u> (65%)	0/65
18	TiCi4 or BF3-E	t <sub>2</sub> O no cyclizatlon products; onl	y protodesilyiation	observed.

of this experiment using boron trifluoride etherate (-78 °C, 4 h) as the Lewis acid provided the same two alcohols in a 9:1 ratio (45% yield). As expected, no trans-fused products (19eq-x/19eq-n) were formed. Attempts to cyclize vinyl ester 18 under comparable conditions simply afforded protodesilylation of the allylsilane without any annulation taking place. All these observations are well in accord with a wealth of precedent that had been previously established in related systems.<sup>8</sup>

Accordingly, we were exceedingly surprised to observe that reaction of 17 with excess tetrabutylammonium fluoride in THF at room temperature for 18 h provided a 10:1 mixture of diols 20eq-x and 20ax-x in 86% yield; in addition, 4% of 19ax-x, the monosilyl ether of 20ax-x, was isolated. Repeating this reaction for 1 h at 0 °C provided 19eq-x (51%), 19ax-x (13%) as well as diol **20eq-x** (15%). Thus, the selectivity for the fluoride-induced trans fusion process is between 5-7:1. Moreover, conducting this fluoride-promoted reaction for 3 h in THF at room temperature with vinyl ester 18 as substrate affords 21eq-x as a single stereoand regioisomer in 65% yield.<sup>11</sup>

A commonly held dictum in synthetic planning is that all annulation reactions which generate small rings ( $\leq 7$ ) are expected to form cis ring fusions;12 that is, bond formation will occur syn to the tethering arc. Allyl-, vinyl-, and alkylsilanes and -stannanes have served as terminators in cation-olefin cyclizations, affording trans-fused products,13 but we feel that the fluoride-induced annulations described above are prototypical examples of a rare, but potentially predictable process.<sup>14</sup> Examination of the literature reveals some additional (although less stereospecific) examples of formation of trans fused 6/5 ring systems.<sup>15</sup> The common feature in all these cases appears to involve conformational bias toward maintaining the reacting arc in an equatorial orientation (cf. 17.18eq). Those factors which are responsible for the reagent-based annulation specificity observed are yet to be determined. Experiments along these lines are underway.

Acknowledgment. We thank the National Institutes of Health (AI 13073) for their generous support of this work. We thank the Purdue University Biological Magnetic Resonance Laboratory (NIH RR01077) for access to the 470 MHz high field proton spectrometer and Mark Anderson and David Scarpetti for spectral assistance. Arlene Rothwell provided mass spectral data. We

<sup>(12)</sup> For leading references to kinetic annulation processes forming trans fused rings of  $\geq$ 7, see: (a) Silverton, J. V.; Ziffer, M. J. Org. Chem. 1979, 44, 3959. (b) Berthiaume, G.; Lavallee, J.-F.; Deslongchamps, P. Tetrahedron Lett. 1986, 27, 5451.

<sup>(13) (</sup>a) Grieco, P. A.; Fobare, W. F. Chem. Commun. 1987, 185. (b) Burke, S. D.; Saunders, J. O.; Oplinger, J. A.; Murtiashaw, C. W. Tetrahedron Lett. 1985, 26, 1131. (c) Macdonald, T. L.; Mahalingam, S. Tetrahe-dron Lett. 1981, 22, 2077. (d) Macdonald, T. L.; Mahalingam, S.; O'Dell, D. E. J. Am. Chem. Soc. 1981, 103, 6767.

<sup>(14)</sup> For an example of formation of a trans fused bicyclic ring system via

<sup>(14)</sup> For an example of formation of a frain fused objective fing system via "antitether" delivery of an acyl nitroso group to an exocyclic 1,3-diene, see: Burkholder, T. B.; Fuchs, P. L. J. Am. Chem. Soc. 1988, 110, 2341.
(15) (a) Beal, R. B.; Dombroski, M. A.; Snider, B. B. J. Org. Chem. 1986, 51, 4391.
(b) Molander, G. A.; Etter, J. B. J. Org. Chem. 1986, 51, 1778.
(c) Crandall, J. K.; Magaha, H. S.; Henderson, M. A.; Widener, R. K.; Tharp, G. A. J. Org. Chem. 1982, 47, 5372.
(d) Garst, M. E.; McBride, B. J.; Johnson, A. T. J. Org. Chem. 1982, 48, 8 Johnson, A. T. J. Org. Chem. 1983, 48, 8.

are grateful for helpful discussions with Professors B. Snider (Brandeis), J. Crandall (Indiana), and S. Denmark (Illinois) on the subject of the fluoride-based cyclizations.

Supplementary Material Available: Listings of chemical and spectral data for compounds 17-21 (5 pages). Ordering information is given on any current masthead page.

## Synthesis of $(C_5Me_5)Ta(S)_3^{2-}$ and the Structure of a Hexagonal-Prismatic Ta<sub>2</sub>Li<sub>4</sub>S<sub>6</sub> Core

Kazuyuki Tatsumi,\* Yoshihisa Inoue, and Akira Nakamura\*

Department of Macromolecular Science Faculty of Science, Osaka University Toyonaka, Osaka 560, Japan

Roger E. Cramer,\* William VanDoorne,<sup>†</sup> and John W. Gilje

Department of Chemistry, University of Hawaii Honolulu, Hawaii 96822

Received September 26, 1988

The attention that has been paid to synthesis and structures of sulfido- and polysulfido-metal complexes derives both from the well-established significance of such compounds in metalloenzymatic catalysis and also from the wealth of their own chemistry. Our attempt to prepare sulfido complexes of pentamethylcyclopentadienyltantalum, Cp\*Ta, was prompted by the two motives. One is the beautiful chemistry developed recently from the closely related complexes  $Cp'_2Mo_2S_4^{-1}$  and  $Cp'_2V_2S_4$  (Cp'=  $C_5H_4Me$ ).<sup>2</sup> The other is the EI fragmentation pattern of The other is the EI fragmentation pattern of Cp\*Ta(SCH<sub>2</sub>CH<sub>2</sub>S)<sub>2</sub> which shows sets of peaks associated with  $Cp*Ta(SCH_2CH_2S)(S_2)^+$  and  $Cp*Ta(S_2)_2^+$ .<sup>3</sup>

Aiming to synthesize relevant disulfido(2-) complexes, we ran a reaction between Cp\*TaCl<sub>4</sub> and 2 equiv of  $Li_2S_2^{4a}$  in THF, only to find that an uncharacterizable orange-colored gum was formed. However, when the amount of  $Li_2S_2$  was increased by 2-2.5 times we were able to isolate the unexpected title complex 1 which carries three terminal sulfides at a Ta center. Thus, the reaction of Cp\*TaCl<sub>4</sub> with 4-5 equiv of  $Li_2S_2$  in dry THF under Ar gave 1 as light yellow crystals (ca. 50% yield), after evaporation of the

(2) (a) Bolinger, C. M.; Rauchfuss, T. B.; Wilson, S. R. J. Am. Chem. Soc.
(2) (a) Bolinger, C. M.; Rauchfuss, T. B.; Weatherill, T. D.; Wilson, S.
(a) Rauchfuss, T. B.; Weatherill, T. D.; Wilson, S.
(b) Rauchfuss, T. B.; Weatherill, T. D.; Wilson, S.
(c) For Cp<sup>\*</sup><sub>2</sub>Cr<sub>2</sub>S<sub>5</sub>, see:
Brunner, H.; Wachter, J.; Guggolz, E.; Ziegler, M. L. *Ibid.* 1982, 104, 1765–1766. (d) For Cp<sup>\*</sup><sub>4</sub>Ti<sub>4</sub>S<sub>8</sub>O<sub>x</sub>, see: Zank, G. A.; Jones, C. A.; Rauchfuss, T. B.; Rheingold, A. L. *Inorg. Chem.* 1986, 25, 1886–1891.
(3) Tatsumi, K.; Takeda, J.; Sekiguchi, Y.; Kohsaka, M.; Nakamura, A.

Angew. Chem., Int. Ed. Engl. 1985, 24, 332-333.

(4) (a) "Li<sub>2</sub>S<sub>2</sub>" (light yellow powder) was prepared by reaction of lithium metal with elemental sulfur (1:1) in liquid ammonia. This "Li<sub>2</sub>S<sub>2</sub>" was nearly identical with that prepared from the reaction between LiEt<sub>3</sub>BH (Super Hydride) and  $\frac{1}{8}S_8$  according to their Raman spectra. Further characterization of the lithium sulfide(s) is underway. Before use, the resulting yellow cation of the infinum suitide(s) is underway. Before use, the resulting yellow powder was washed by THF under Ar until the filtrate became nearly col-orless. See: Letoffe, J. M.; Thourey, J.; Perachon, G.; Bousquet, J. Bull. Soc. Chim. Fr. 1976, 424-426. Dubois, P.; Lelieur, J. P.; Lepoutre, G. Inorg. Chem. 1988, 27, 73-80; Gladysz, J. A.; Wong, V. K.; Jick, B. S. Tetrahedron 1978, 35, 2329-2335. (b) "Li<sub>2</sub>S" (yellowish white powder) was prepared similarly from the  $Li/1/_{16}S_8$  reaction system.

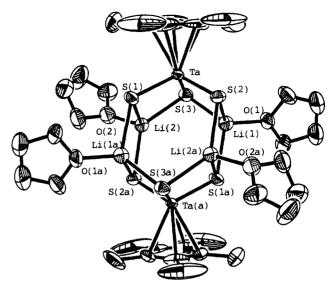


Figure 1. Molecular structure and atom-labeling scheme for  $[Cp*TaS_3Li_2(thf)_2]_2$  (1) drawn with 50% thermal ellipsoids. Selected bond distances (Å) and angles (deg) are as follows: Ta-S(1), 2.270 (2);  $\begin{array}{l} Ta-S \ (2), \ 2.268 \ (3); \ Ta-S(3), \ 2.300 \ (3); \ Ta-C(1), \ 2.48 \ (1); \ Ta-C(2), \\ 2.47 \ (1), \ Ta-C(3), \ 2.45 \ (1); \ Ta-C(4), \ 2.46 \ (1); \ Ta-C(5), \ 2.45 \ (2); \end{array}$ Ta-Ta(a), 5.490 (1); Li(1)-S(1a), 2.45 (2); Li(1)-S(2), 2.54 (2); Li-(1)-S(3), 2.44 (2); Li(2)-S(1), 2.50 (2); Li(2)-S(2a), 2.49 (2); Li(2)- $\hat{S}(3), \hat{2}.44$  (2);  $\hat{Li}(1)-\hat{O}(1), \hat{1}.96$  (2);  $\hat{Li}(2)-\hat{O}(2), \hat{1}.90$  (2);  $\hat{S}(1)-Ta-S-$ (2), 107.1 (1); S(1)-Ta-S(3), 103.4 (1); S(2)-Ta-S(3), 104.1 (1); S-(1a)-Li(1)-S(2), 104.7 (6); S(1a)-Li(1)-S(3), 133.1 (7); S(2)-Li(1)- $\hat{S}(3), 92.7(6); \hat{S}(1)-Li(2)-\hat{S}(2a), 104.9(7); \hat{S}(1)-Li(2)-\hat{S}(3), 93.1(5);$ S(2a)-Li(2)-S(3), 118.4 (7).

solvent, extraction of the residue with benzene, and recrystallization from THF/hexane.5a Formation of 1 was also noted when  $Cp*Ta(SCH_2CH_2S)_2$  was treated with 2 equiv of  $Li_2S_2$  in THF, which is an intriguing reaction by itself. Upon introducing a THF solution of  $Cp^*Ta(SCH_2CH_2S)_2$  to a THF suspension of  $Li_2S_2$ , the color of the solution turned gradually from red to yellow, and, after filtrating off the insoluble yellow residue, 1 (crystals, 42% yield) was readily isolated from the filtrate by concentrating it in vacuo to ca. one-seventh of its original volume.

$$Cp*TaCl_4 + nLi_2S_2 - (n=4\sim5)$$

$$[Cp*TaS_3Li_2(thf)_2]_2$$

$$Cp*Ta(SCH_2CH_2S)_2 + 2Li_2S_2 - 1$$

With the stoichiometry of 1 being established, we attempted the reaction between Cp\*TaCl<sub>4</sub> and 3 equiv of Li<sub>2</sub>S.<sup>4b</sup> However, isolation of 1 from the resultant red powder<sup>6</sup> has not been successful. Instead, we noticed formation of 1 (ca. 50% yield) when the amount of Li<sub>2</sub>S was increased to 5 equiv as in the case of the reaction with  $Li_2S_2$ . On the other hand, addition of tetramethylethylenediamine (tmeda) (excess) into a THF solution of 1 afforded a stoichiometric amount of yellow crystalline powder formulated as  $Cp*TaS_3Li_2(tmeda)_2 2.5^{b}$  The sulfide complexes 1 and 2 are moderately air-sensitive and hygroscopic.

Figure 1 shows an ORTEP view of the structure determined for 1 by X-ray crystallography,<sup>7</sup> along with the salient intramolecular

(6) Characterization of the product(s) is in progress.

0002-7863/89/1511-0782\$01.50/0 © 1989 American Chemical Society

<sup>&</sup>lt;sup>†</sup>Present address: Department of Chemistry, Calvin College, Grand Rapids, MI 49506.

<sup>(1) (</sup>a) Rakowski DuBois, M.; DuBois, D. L.; VanDerveer, M. C.; Hal-tiwanger, R. C. *Inorg. Chem.* **1981**, 20, 3064–3071. (b) Casewit, C. J.; Rakowski DuBois, M. J. Am. Chem. Soc. **1986**, 108, 5482–5489, and refer-ences therein. (c) Wright, L. L.; Haltiwanger, R. C.; Noordik, J.; Rakowski DuBois, M. *Ibid.* **1987**, *109*, 282–283. (d) Brunner, H.; Meier, W.; Wachter, J.; Guggolz, E.; Zahn, T.; Ziegler, M. L. Organometallics **1982**, *1*, 1107–1113. (e) Beck, W.; Danzer, W.; Thiel, G. Angew. Chem., Int. Ed. Engl. **1973**, *12*, 582-583

<sup>(5) (</sup>a)  $[Cp^*TaS_3Li_2(thf)_2]_2$  1: <sup>1</sup>H NMR (100 MHz, THF- $d_8$ )  $\delta$  2.10 (s, Cp\*); UV ( $\lambda_{max}$  (10<sup>-3</sup>  $\epsilon_{max}$ , M<sup>-1</sup> cm<sup>-1</sup>), THF) 302 (16.6) nm; Raman (crystals) 619 w, 597 m, 552 w, 434 s (Ta=S), 418 sh, 368 w, 354 w. (b) Cp\*TaS\_1Li\_2(tmeda)\_2 2: <sup>1</sup>H NMR (100 MHz, C\_6D\_6)  $\delta$  2.49 (s, Cp\*), 2.44 (s, (CH<sub>3</sub>)<sub>2</sub>NCH<sub>2</sub>CH<sub>2</sub>N(CH<sub>3</sub>)<sub>2</sub>), 2.18 (s, (CH<sub>3</sub>)<sub>2</sub>NCH<sub>2</sub>CH<sub>2</sub>N(CH<sub>3</sub>)<sub>2</sub>); UV ( $\lambda_{max}$  (10<sup>-3</sup>  $\epsilon_{max}$  M<sup>-1</sup> cm<sup>-1</sup>), C<sub>6</sub>H<sub>6</sub>) 305 (7.2) nm; Raman (crystals) 618 w, 595 w, 552 w, 432 s (Ta=S), 423 sh, 401 m, 350 w. The molecular weight estimated by cryoscopy in benzene is not accurate because of relatively low solubility of 2, ranging from 500-700 which however might indicate the monomeric nature of 2